# FOURTH QUARTER & FULL YEAR 2008 RESULTS

Lisbon, 5 March 2009



## FULL YEAR 2008 HIGHLIGHTS



## FULL YEAR 2008 NET PROFIT RCA OF €478 MILLION, UP 14% YoY 1

IFRS <sup>2</sup>			Replacem	ent Cost	Adjusted	
2007	2008	% Ch.	<b>€ MIn</b>	2007	2008	% Ch.
12,560	15,086	+20%	Turnover	12,556	15,062	+20%
1,213	449	(63%)	EBITDA	891	975	+9%
936	167	(82%)	EBIT	620	693	+12%
60	48	(19%)	Associates	60	48	(19%)
720	117	(84%)	Net Profit	418	478	+14%

EPS (Eur/share)

EPS (Usd/share)

0.58

0.85

+14%

+23%

0.50

0.69

0.14

0.21

(84%)

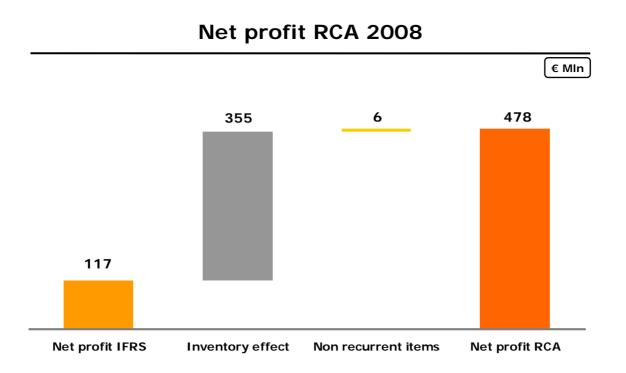
(83%)

0.87

1.19

galp energia <sup>1</sup> For further information on full year 2008 results, please see appendix <sup>2</sup> Inventory cost method changed from FIFO to weighted average cost

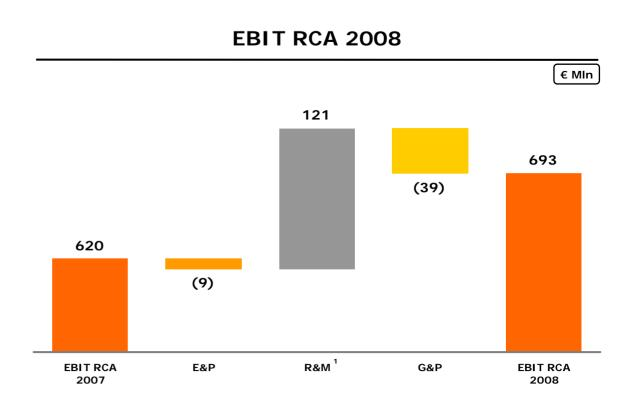
### INVENTORY EFFECT IMPACTED BY STEEP DECLINE IN CRUDE PRICE





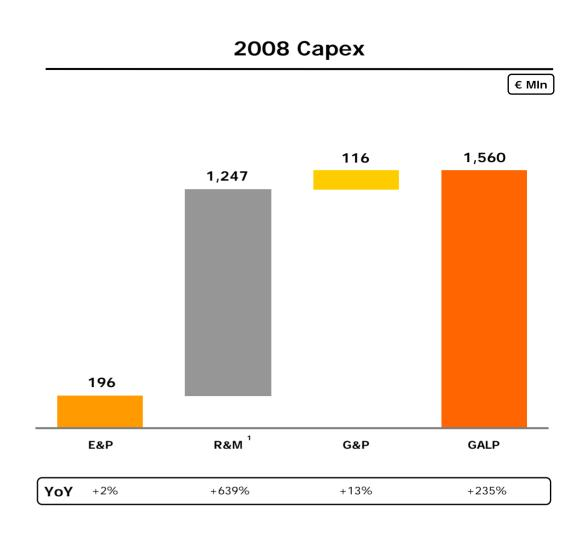
### **R&M POSTING A STRONG PERFORMANCE IN 2008**

- EBIT RCA in 2008 was up 12% YoY, fuelled by the R&M division, which more than offset the weaker results in G&P
- R&M operating result was up 47% YoY, helped by a positive time lag effect of €78 Mln and by the good performance of the marketing division



### CAPEX MOSTLY FUELLED BY THE R&M SEGMENT

- The majority of E&P investment programme channelled to development activities in Block 14 and exploration works in offshore Brazil
- R&M responsible for 80% of total capex, due to Iberian acquisitions
- Investment in G&P focused on NG distribution network and connection of more than 50 thousand new clients



## NET DEBT INCREASE DRIVEN BY IBERIAN ACQUISITIONS

### **Balance Sheet items**

€ MIn

	Dec. 2007	Dec. 2008	Change
Fixed Assets	2,584	3,881	1,297
Strategic Stock	582	480	(103)
Other assets (liabilities)	(151)	(29)	122
Working Capital	89	(249)	(338)
Net Debt	734	1,864	1,129
Equity	2,370	2,219	(151)
Capital Employed	3,104	4,082	978
Net debt to Equity	31%	84%	53.0 p.p.



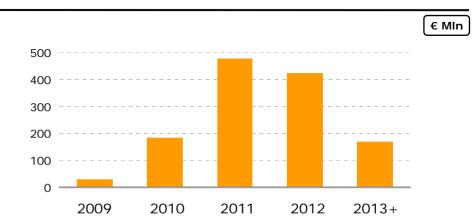
### FIXED DEBT HEDGES AGAINST VOLATILE ENVIRONMENT

- Net debt totals €1,864 Mln
- Average debt maturity of M/Lterm debt of 3.7 years
- M/L-term debt accounts for 66% of total, up from 53% in 3Q08
- Fixed debt represents 32% of total, up from 13% in 3Q08
- Average interest rate of 5.10%
- Liquidity of €0.6 Bln, of which 65% from committed bank lines
- EIB €500 Mln LT loan approved

### Debt structure as of December 2008



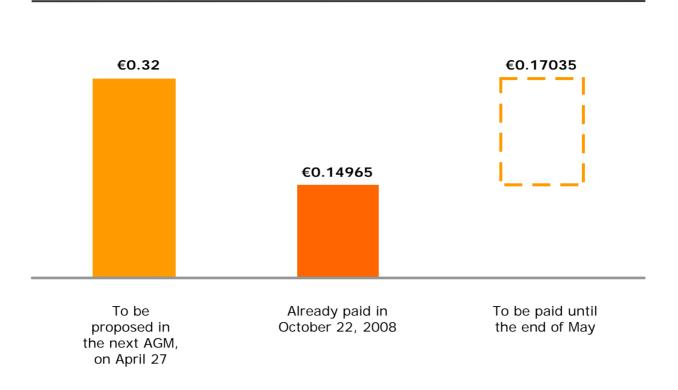
### M/L-term debt reimbursement profile





### DIVIDEND PROPOSAL OF €0.32 PER SHARE

### **Dividend proposal 2008**



### FULL YEAR 2008 HIGHLIGHTS

## EXPLORATION & PRODUCTION

- EBIT RCA in 2008 reached €141 Mln
- Net entitlement production down 20% YoY

### REFINING & MARKETING

- R&M posted a great performance, reaching €373 Mln in 2008
- Refining margin decreased 19% YoY, impacted by fuel margins

### GAS & POWER

- Natural gas volumes increased 5% YoY to 5.6 Bcm
- Volume growth was mainly driven by the electrical segment

#### **FINANCIALS**

- Net profit RCA reached €478 Mln, up 14% YoY
- A dividend per share of €0.32 to be proposed in next AGM



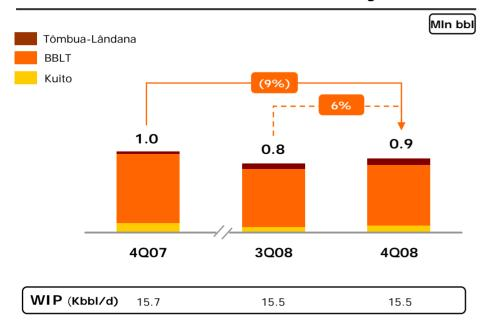
## FOURTH QUARTER 2008 BUSINESS OVERVIEW



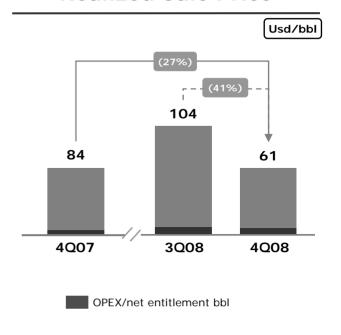
### REBOUND OF NET ENTITLEMENT PRODUCTION IN 4Q08, UP 6% QoQ

- BBLT's operational delays solved and Tômbua-Lândana gradual increase more than offset Kuito's natural decline
- 4Q08 net entitlement production benefited due to PSA effect

### **Net Entitlement Production by Field**



### **Realized Sale Price**

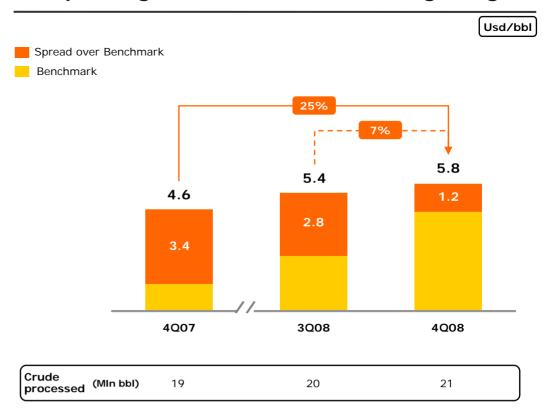




### FAVOURABLE TREND FROM SIMPLE REFINING MARGINS

- Fuel oil margin posted a 52% QoQ, or +16.5 Usd/bbl (4Q08 fuel oil's yield of 18%)
- Base oils margin continued favourable in 4008
- 4Q08 volumes processed bouncing back after Sines' programmed outage, though the spread over benchmark was impacted by a delay in the start up of the fluid catalytic cracking unit

### Galp Energia vs Benchmark Refining Margin





### **VOLUMES TO DIRECT CUSTOMERS INCREASED BY 17% YOY**

•	The recent Iberian Agip
	acquisition, consolidated
	from October 1st 2008,
	had a positive contribution
	of 0.6 Mln ton on volumes
	sold to direct customers

 Positive contribution from exports demonstrated resilience to unfavourable overall market conditions

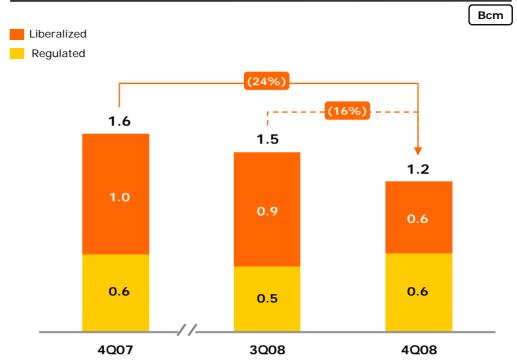
MIn ton	4Q08	% QoQ	% YoY
Refining throughput	3.0	(1.1%)	(2.0%)
Total volumes of products sold	4.3	+12.4%	+12.9%
Direct customers – Portugal	1.4	(9.4%)	(7.5%)
Direct customers - Spain	1.3	+99.6%	+65.8%
Other Portuguese operators	0.9	(16.1%)	(11.2%)
Exports	0.6	+27.0%	+44.1%



### NATURAL GAS VOLUMES AFFECTED BY INTER FUEL COMPETITION

- Volumes in the regulated market posted a growth of 19% QoQ, due to a steady increase in the number of new clients
- 4Q08 liberalized volumes impacted by both electrical and trading segments as fuel oil and coal were more price competitive than natural gas, mainly for electrical generation

## Liberalized & Regulated markets



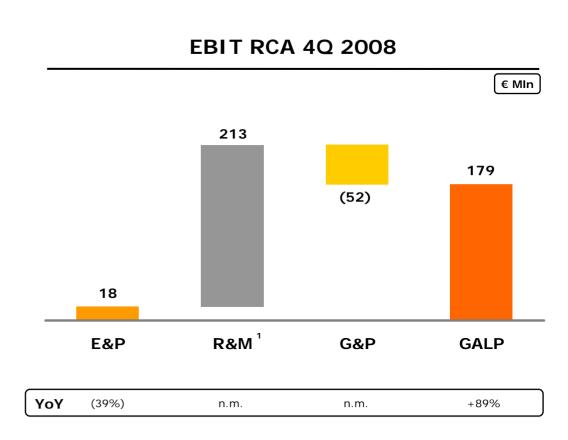


## FOURTH QUARTER 2008 FINANCIAL OVERVIEW



### 4008 EBIT RCA UP 89% YOY BACKED BY STRONG R&M

- Operating performance of E&P hit by lower crude realization price
- Favourable refining margin contribution and a positive time lag effect of €105 Mln, more than offset Sines' programmed outage impact of €10 Mln cost and inherent absence of results
- The G&P negative net impact of €103 Mln related to the arbitrage process, was accounted in 4Q08





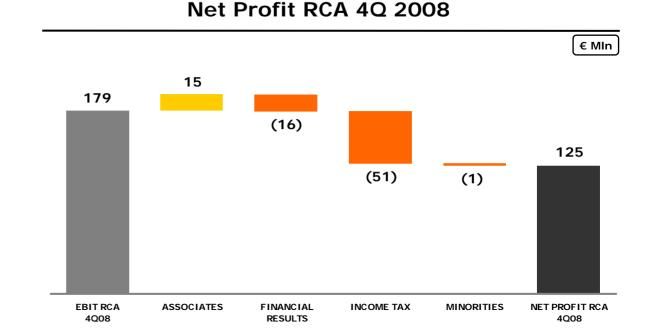
### 4Q08 NET PROFIT RCA HIT BY HIGHER INTEREST COST

4Q07

95

14

- Higher level of interest costs due to increase in total debt
- Effective tax rate of 29%, was lower than last year's level due to lower IRP paid in Angola



(54)

(11)



42

(1)

## 4Q08 RCA RESULTS POSTING POSITIVE VARIATIONS YOY IN ALL LAYERS

IFRS <sup>1</sup>				Replacem	ent Cost	Adjusted
4007	4008	% Ch.	<b>€ MIn</b>	4Q07	4008	% Ch.
3,437	3,579	+4%	Turnover	3,437	3,579	+4%
289	(557)	n.m.	EBITDA	179	244	+36%
206	(628)	n.m.	EBIT	95	179	+89%
14	15	+12%	Associates	14	15	+12%
134	(451)	n.m.	Net Profit	42	125	+199%
0.16	(0.54)	n.m.	EPS (Eur/share)	0.05	0.15	+199%
0.23	(0.72)	n.m.	EPS (Usd/share)	0.07	0.20	+172%

### FOURTH QUARTER 2008 HIGHLIGHTS

## EXPLORATION & PRODUCTION

- Stable average working interest production QoQ
- Operating result hit by lower realization crude price

REFINING & MARKETING

- Refining margin up 24.8% YoY to \$5.8/bbl
- Positive contribution of time lag effect with €105 Mln

GAS & POWER

- Arbitrage process conclusion with net negative impact of €103 MIn
- Competitive pressure from coal and fuel oil with impact in NG volumes

**FINANCIALS** 

- Acquisitions with impact on capex levels drove net debt to €1,864 Mln, thus increasing gearing to 84%¹
- Capex in 4Q08 reached €1.1 Bln, driven by the R&M segment



## **APPENDIX**



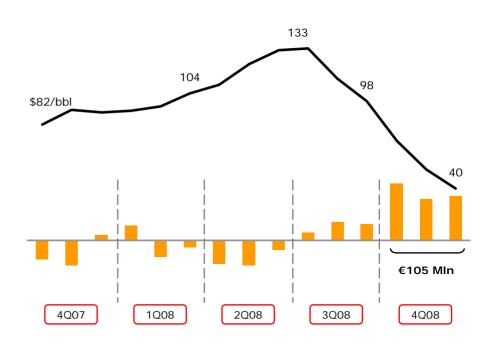
## FOURTH QUARTER 2008



### VOLATILITY IN CRUDE PRICES LED TO REVERSED IMPACTS FROM TIME LAG

- The volatility of prices and the steepness of the trend impact the amount of the time lag effect
- A positive trend in prices leads to a negative time lag effect and a negative trend leads to a positive time lag effect, while its delta depends on the steepness of that trend
- The 4Q08 had a positive contribution of €105 MIn

### Time lag effect vs crude price





### NET IMPACT OF €103 MLN RELATED TO GAS SOURCING

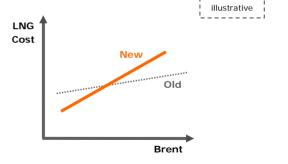
### Galp Energia sourcing base

Contracts	Product	Country	Quantities contracted (Mm³/year)	<b>Duration</b> (years)	Start	Renegotiation
Sonatrach	NG	Algery	2,300	23	1997	1Q11
NLNG I	LNG	Nigeria	420	20	2000	3Q11
NLNG II	LNG	Nigeria	1,000	20	2003	3Q11
NLNG+	LNG	Nigeria	2,000	20	2006	4Q12

### Oleaner of mulalmar f

 Change of pricing formula to a more energetic LNG-cost to Brent price curve

NLNG+



### **NLNG II**

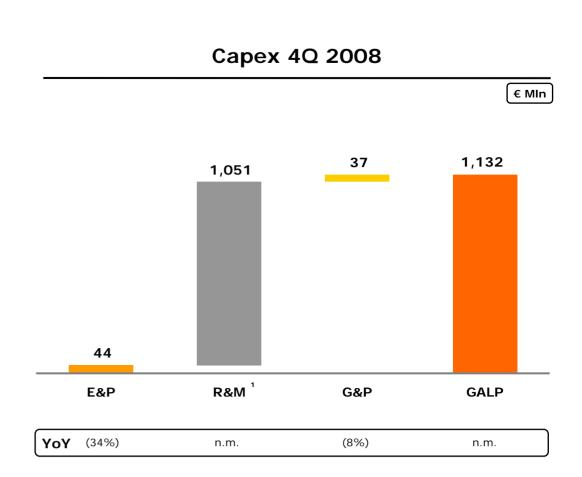
- Contract under negotiation
- Provision of €30 Mln established

- LNG cost passed to regulated market
- Impact of €112 Mln due to sales dated back to May 2007, which will not be recovered, of which €9 Mln already provisioned



### 4Q08 CAPEX DRIVEN BY IBERIAN ACQUISITIONS

- E&P investment was focused to operations not only in Angola but also in Brazil
- Sines' refinery had relevant maintenance and upgrade works in 4Q08
- AGIP and ESSO iberian downstream acquisitions dictate 4Q08 capex growth.
- The new cogeneration in Sines was responsible for the majority of G&P capex in 4Q08



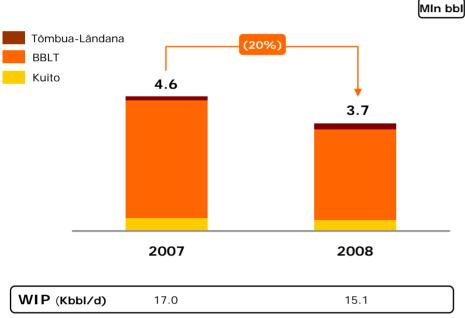
## FULL YEAR 2008 OVERVIEW



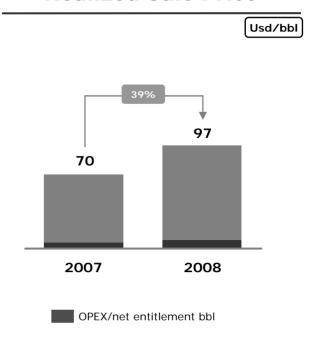
### NET ENTITLEMENT PRODUCTION HIT BY INCREASE IN BRENT PRICE

- BBLT's operational delays in the beginning of the year impacted working interest production
- Increase in average brent price, up 34% YoY, drove net entitlement production down

## Net Entitlement Production by Field



#### **Realized Sale Price**

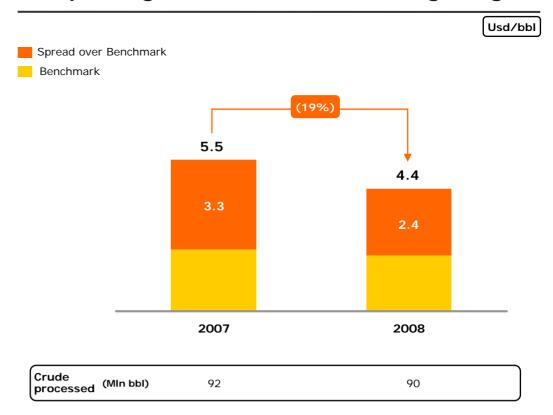




### FUEL CRACKS IMPACTED REFINING MARGIN MOST OF THE YEAR

- Fuel oil cracks with unfavourable trend and devaluation of Usd/Eur impacted Galp Energia refining margin
- Volumes processed slightly impacted by Sines' refinery programmed outage

### Galp Energia vs Benchmark Refining Margin



### **VOLUMES SOLD TO DIRECT CLIENTS INCREASED 3%**

•	Volumes benefited from
	integration of Iberian Agip
	operations, with a 0.6 Mln
	ton added to direct
	customers

 Exports increased due to a domestic decrease in fuel oil demand and higher naphtha volumes to U.K. and **Netherlands** 

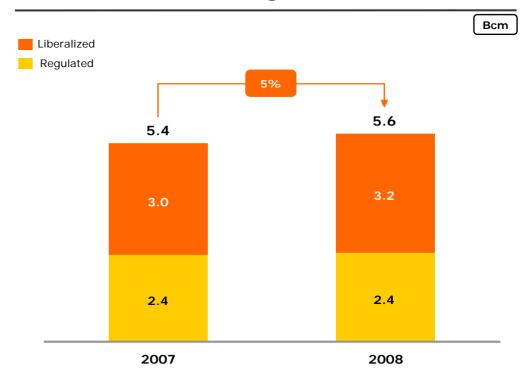
MIn ton	2008	% YoY
Refining throughput	13.1	(5.1%)
Total volumes of products sold	16.0	+0.5%
Direct customers – Portugal	6.2	(3.7%)
Direct customers - Spain	3.4	+16.1%
Other Portuguese operators	3.9	(6.0%)
Exports	2.5	+4.1%



### BEST YEAR EVER IN TERMS OF NATURAL GAS VOLUMES

- NG volumes increase with important contribution from electrical segment and industrial sales in Spain
- Liberalized market accounts for 57% of total volumes

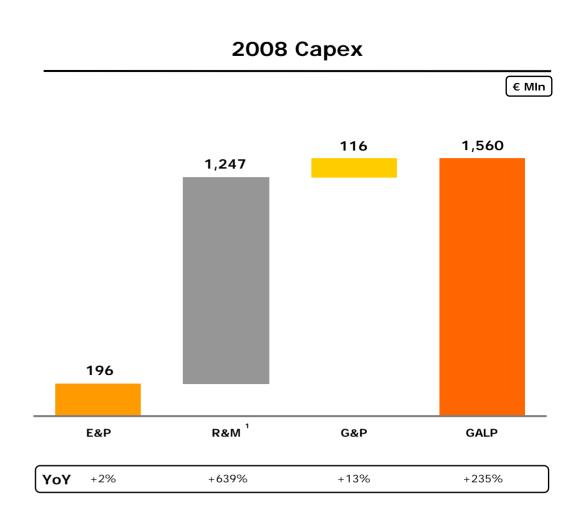
### **Liberalized & Regulated markets**





### CAPEX MOSTLY FUELLED BY THE R&M SEGMENT

- The majority of E&P investment programme channelled to development activities in Block 14 and exploration works in offshore Brazil
- R&M responsible for 80% of total capex, due to Iberian acquisitions
- Investment in G&P focused on NG distribution network and connection of more than 50 thousand new clients





## FULL YEAR 2008 NET PROFIT RCA OF €478 MILLION, UP 14% YoY

IFRS <sup>1</sup>					Replacement Cost Adjusted		
20	07	2008	% Ch.	<b>€ MIn</b>	2007	2008	% Ch.
12,5	60	15,086	+20%	Turnover	12,556	15,062	+20%
1,2	213	449	(63%)	EBITDA	891	975	+9%
9	936	167	(82%)	EBIT	620	693	+12%
	60	48	(19%)	Associates	60	48	(19%)
7	20	117	(84%)	Net Profit	418	478	+14%
0.	.87	0.14	(84%)	EPS (Eur/share)	0.50	0.58	+14%
1.	.19	0.21	(83%)	EPS (Usd/share)	0.69	0.85	+23%

### NET DEBT INCREASE DRIVEN BY IBERIAN ACQUISITIONS

### **Balance Sheet items**

€ MIn

	Dec. 2007	Dec. 2008	Change
Fixed Assets	2,584	3,881	1,297
Strategic Stock	582	480	(103)
Other assets (liabilities)	(151)	(29)	122
Working Capital	89	(249)	(338)
Net Debt	734	1,864	1,129
Equity	2,370	2,219	(151)
Capital Employed	3,104	4,082	978
Net debt to Equity	31%	84%	53.0 p.p.



### BASIS OF PRESENTATION

In 2008 the inventory cost method has changed from FIFO to Average Cost. Since First Time Adoption of IAS/IFRS in 2004, Galp Energia had been using FIFO method as LIFO was not accepted by the International Accounting Standards Board. Due to Galp Energia's diversity of stocks and respective geographical location, Average Cost was considered to be more suitable to the company context, and is already widely used by the oil & gas sector. This change which will impact the income statement, as been restated in 4Q07 and 2007 financial statements as to make periods comparable.

The acquisition of Iberian subsidiaries of Agip and ExxonMobil, which were officially concluded on the 1st of October 2008 and 1st of December 2008, respectively, impacted the comparability of results throughout current and past financial statements. Agip operation has been fully consolidated since 1st of October 2008. ExxonMobil's consolidation started in December with the Portuguese affiliate being accounted as a financial investment and the Spanish affiliate fully integrated in respect of its assets and liabilities.



### DISCLAIMER

Matters discussed in this presentation may constitute forward-looking statements. Forward-looking statements are statements other than in respect of historical facts. The words "believe," "expect," "anticipate," "intends," "estimate," "will," "may," "continue," "should" and similar expressions identify forward-looking statements. Forwardlooking statements may include statements regarding: objectives, goals, strategies, outlook and growth prospects: future plans, events or performance and potential for future growth; liquidity, capital resources and capital expenditures; economic outlook and industry trends; developments of Galp Energia's markets; the impact of regulatory initiatives; and the strength of Galp Energia's competitors. The forward-looking statements in this presentation are based upon various assumptions, many of which are based, in turn, upon further assumptions, including without limitation, management's examination of historical operating trends, data contained in Galp Energia's records and other data available from third parties. Although Galp Energia believes that these assumptions were reasonable when made, these assumptions are inherently subject to significant known and unknown risks, uncertainties, contingencies and other important factors which are difficult or impossible to predict and are beyond its control. Such risks, uncertainties, contingencies and other important factors could cause the actual results of Galp Energia or the industry to differ materially from those results expressed or implied in this presentation by such forward-looking statements.

The information, opinions and forward-looking statements contained in this presentation speak only as at the date of this presentation, and are subject to change without notice. Galp Energia does not intend to, and expressly disclaim any duty, undertaking or obligation to, make or disseminate any supplement, amendment, update or revision to any of the information, opinions or forward-looking statements contained in this presentation to reflect any change in events, conditions or circumstances.





### **Investor Relations**

### **Tiago Villas-Boas**

Tel.: +351 21 724 08 66

Fax: +351 21 724 29 65

E-mail: <u>tiagovb@galpenergia.com</u>

Website: <a href="www.galpenergia.com">www.galpenergia.com</a>